

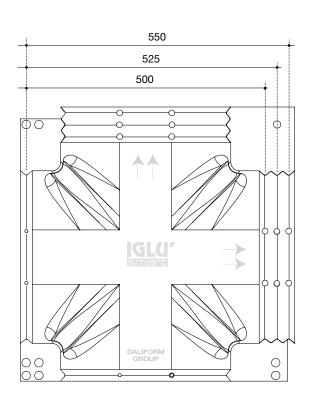
IGLU' H 30 cm

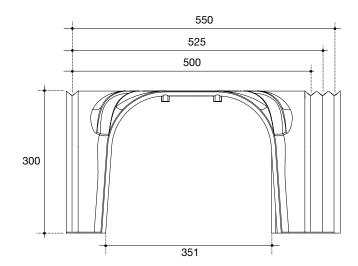


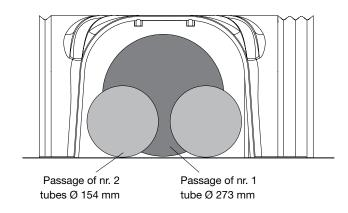
Disposable, horizontally adjustable formworks for creating ventilated cavities

Ventilated under-floor cavities for civil and industrial buildings that are being built new or reconstructed. - Urban infrastructures: squares, sidewalks, sports facilities. - Creation of an intermediate slab or roofing for cavities used for ventilation and the passage of systems. - Rooms used for humidity and temperature control: drying cells, cold rooms, greenhouses, storage rooms and cellars. - Underground pipes for the passage of utilities. Inspectionable cavities and pits. - By filling it in simply with expanded clay, it can be used to create roof-top gardens. - Underground ducts for the dispersion of water and for drainage. - Overhead sidewalks for passenger loading and unloading or the creation of floating floors. - Levelling height.

Made in ALAPLEN® CP30







The images are only for examples. Recyclable material is allowed a size tolerance of \pm 1,5%.

rev. 01-03/2022 Pag. 1/3

HYPOTHESIS OF SIZING FOR ULS

IGLU'® SMART h 30 cm

Formwork position	Function	Accidental load	Slab thickness	Slab reinforcement	Lean concrete thickness	Max. pressure on lean concrete	Max. pressure on soil
cm		kg/m²	cm		cm	kg/m²	kg/m²
55 x 55	Residential building	500	4	Ø5 / 20x20	5	0,76	0,33
	Public and commercial building	1.000	5	Ø6 / 20x20	5	1,32	0,58
	Light industrial buildings	2.000	7	Ø8 / 20x20	10	2,46	0,60
	Medium industrial buildings	5.000	8	Ø8 / 20x20	15	5,74	0,88
	Heavy industrial buildings	10.000	10	Ø10 / 20x20	15	11,21	1,69
52,5 x 52,5	Residential building	500	4	Ø5 / 20x20	5	1,18	0,41
	Public and commercial building	1.000	5	Ø6 / 20x20	5	2,10	0,73
	Light industrial buildings	2.000	7	Ø8 / 20x20	10	3,92	0,70
	Medium industrial buildings	5.000	8	Ø8 / 20x20	15	9,20	0,97
	Heavy industrial buildings	10.000	10	Ø10 / 20x20	15	18,01	1,86
50 x 50	Residential building	500	4	Ø5 / 20x20	5	1,74	0,48
	Public and commercial building	1.000	5	Ø6 / 20x20	5	3,12	0,86
	Light industrial buildings	2.000	7	Ø8 / 20x20	10	5,89	0,76
	Medium industrial buildings	5.000	8	Ø8 / 20x20	15	13,86	1,02
	Heavy industrial buildings	10.000	10	Ø10 / 20x20	15	27,18	1,96

The table expresses, starting from the various examples of overload and of thickness (to be given to the slab), the pressures that would be applied to the feet of the structure, in relation to the (eventual) thicknesses of the lean concrete. The overload hypotheses are indicated in table as an example; the actual load capacity is far superior. To know the exact values or sizing as shown in the project, contact the technical department.

kg/PAL

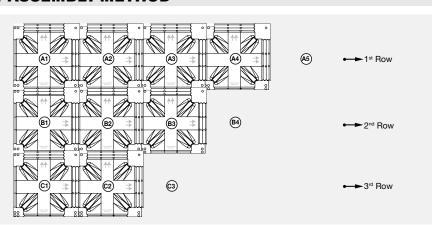
814

TECHNICAL DATA

IGLU'® SMART H 30 cm Dimensions* (formwork position) 55 x 55 52,5 x 52,5 Quantity of concrete to the crown** m^3/m^2 0,047 0,039 Piece weight 2,001 2,001 kg Pallet dimensions*** cm 120 x 120 x 258 120 x 120 x 258 M² pallet m²/PAL 121 110 pcs/PAL 400 400 Pieces per pallet***

- * Recyclable material is allowed a size tolerance of \pm 1,5%.
- ** The volume may vary depending on the pouring condition and the tolerance of the material.
- *** For production necessity the technical data can be change.

DRY ASSEMBLY METHOD



Pallet weight***

To ensure a correct installation and perfectly created under-floor cavity please refer to the product's usage requirements.

814

50 x 50

0,033

2,001

120 x 120 x 258

100

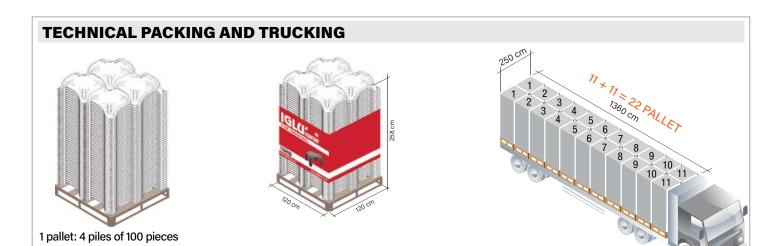
400

814

The Technical Department is available to provide planning support both in the preliminary and in the executive phase to determine the technical characteristics of the structures, the related construction costs and perform comparative analyzes with alternative technical solutions. Upon request, it is also possible to take advantage of technical assistance on site.

Dry-stone time-exposure of IGLU'®: 80 m²/h

rev. 01-03/2022 Pag. **2** /3



LABELLING

Each pallet is identified with:

Pieces for pallet: 400



A coloured band containing: the brand, a type image of the product, the Company name, the website and any warnings.



A lebel with the following informations: product's name and code, quantity, Certificate of the Environmental Compatibility, date of production, shift of production, n° of the worker, production line batch.

CREDITS

- BBA;
- Declaration of Performance Conformity;
- Hygienic certificate;

Pieces for truck: 8.800

- Rupture load tests;
- Certificate of Environmental Compatibility (CCA).

The product does not fear the weather and can be stored outside. Take the utmost care to prevent the product from being deformed or overstressed during the unloading, storage and assembly. In case of disposal the product is totally recyclable.



Tel. +39 0422 2083 - Fax +39 0422 800234 export@daliform.com - www.daliform.com Via Postumia Centro, 49 - 31040 Gorgo al Monticano (TV) - Italy













Certified Management System
UNI EN ISO 9001 - UNI EN ISO 14001 - UNI EN ISO 45001 - SA8000

The information contained in this catalogue could be changed. Please request updated informations from DALIFORM GROUP, which reserves the right to make changes at any moment without notice. In consideration of recycled material, it is specified that there are tolerance margins caused by environmental factors.

rev. 01-03/2022 Pag. 3 /3